

Type: CDRH125B

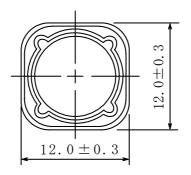
♦ Product Description

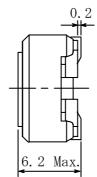
- •12.3×12.3mm Max.(L×W), 6.2mm Max. Height.
- •Reference Inductance:22 μ H;
- •Reference Rated current: 2.3A.
- •In addition to the standard versions of inductors shown here, custom inductors are available to meet your exact requirements.

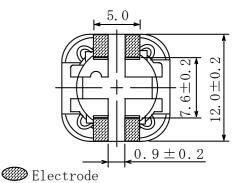
◆ Feature

- Magnetically shielded construction.
- 4 Terminal pins' type gives a flexible design as inductors or transformers(SEPIC,ZETA circuit,etc).
- Ideally used in power supplies' module and portable devices such as Notebook PC,DSC/DVC,PDA, etc as DC-DC Converter inductors.
- · RoHS Compliance.

Dimensions (mm)

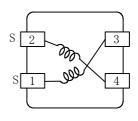






◆ Land Pattern (mm)

♦ Schematics (Bottom)



"S" is winding start.

♦ Specification

			Measuring conditions
Inductance	(2-4)	22µH±30% Within	1kHz
Inductance	(1-3)	22μH Ref.	1kHz
D.C.R.	(1-3)	107m Ω Max. (79m Ω Typ.)	at 20℃
Rated current	(2-4) ※	2.3A	
Rated current	(1-3) ※	2.3A	

^{**} This indicates the DC current at which the inductance decreases to 75% of its nominal value or D.C. current at which $\triangle t = 40^{\circ}\text{C}$, whichever is lower(Ta=20°C).